Elevatin Ig the body, and a bit of the soul too.

mitsu|ift

Elevatin Ig the body, and a bit of the soul too.

Lebanon

Mitsulift Lebanon S.A.L. Mitsulift House Dbayeh Main Road Metn 2502-5421 T 961-4-542803 M 961-3-499336 F 961-4-542808

Cyprus

Mitsulift Cyprus Ltd. 21 Markos Drakos Ave. 1040 Pallouriotissa 1621 Nicosia P.O. Box: 29078 T 357-22-793333 F 357-22-438995

Ghana

Mitsulift Ghana Ltd. Octagon Building, 8th Floor Kinbu Garden, Accra Central P.O. Box: CT 7667 Cantonments, Accra T 030-274-7207 M 054-012-1414 F 030-274-7207

Greece

Mitsulift Hellas S.A. The Orbit Athens Kifissias Avenue 115 Athens 115-24. Greece T 30-210-9400848 F 30-210-9412465

Ivory Coast

Mitsulift Côte d'Ivoire S.A. Arc-En Ciel Building 3rd Floor, Apartment A Rue du Canal, Zone 4 18BP 203 Abidjan 18 Abidian, Côte d'Ivoire T 225-21-574755 M 225-88-719238

Jordan

Mitsulift Jordan LLC Bldg. no. 3, 1st Floor Ibrahim Al-Qatan St. Hai Rawabi 7th Circle, Amman T 962-6-5885829 M 962-79-6978958 F 962-6-5885867

Nigeria

Mitsulift Nigeria Ltd. **Nipost Towers** Block A, 4th Floor No 1/3 Ologun Agbaje Street Victoria Island, Lagos T 234-1-4623808 M 234-818-000-4111

Syria

Mitsulift Syria Ltd. Rouva 1 Building The Eighth Gate, Yafour Damascus P.O. Box: 3 Yafour T 963-11-3943680/1/2/3 M 963-944-256688 F 963-11-3943684

The perfect escape. In seconds.

Moving between floors in open scenic cabins, capturing new dimensions and vibrant views with see-through elevator travel.

scenic cabins




Contents

Product I Scenic Ca Cabin De Car Oper Handrails

Product I Product (Glass Fra Glass Fra

Presentation	04–15
abins	
esign	
rating Panel	
s	
Information and Specifications	17–23
Overview	18–19
amed Cabin and Landing Doors	20–21
ameless Cabin and Landing Doors	22–23



Scenic Cabins. Focus on the perspective.

The clear-cut choice for the elevator with a view.

senses.

identity.

Mitsulift scenic cabins always focus on the view.

Limitless vertical encounters on the horizon. Our scenic cabins will define your visual experience.

Using secure clear laminated glass, passengers are immersed in scenery that ultimately stimulates their

Our scenic cabins are available in two set styles: Glass Framed or Glass Frameless – giving customers the choice to match the building's character and



Interior-exterior. Elevating the body, and certainly the soul too.


Visibility, space, light and emotion.

All our scenic cabins are in strict compliance with the requirements of EN81 standards.


07


Sheets of secure clear laminated glass are laser cut and assembled to guarantee seamless joints. This gives the impression of total open space from the inside out. The Car Operating Panel, handrails and other parts are crafted in plain stainless steel with hairline finishing or are available in painted steel covering all RAL color ranges.











Car Operating Panel. As discreet as it gets.


Smart placement with no obstruction.

The Mitsubishi option offers Car Operating Panels made either from plain stainless steel with hairline finishing or painted steel covering all RAL color ranges. Hall Operating Panels are solely available in plain stainless steel with hairline finishing. The Car Operating Panel is placed on either the front or the side wall of the cabin.

The mlift option offers Car and Hall Operating Panels in black or white. They are made to match the design and color of the steel aspects or elements of the cabin. The Car Operating Panel is placed solely on the front wall of the cabin.

The Car Operating Panel is integrated on either the front or side wall of the cabin.

Scenic cabins are compatible with both Mitsubishi and mlift ranges of elevator motors, operating systems and variable components.



Handrails. Sturdy balustrades.

The elegant comfort of your moving terrace.

Graceful handrail design shaped simply to create visual harmony for sturdy support inside the cabin.

Every detail of our handrail combines simplicity of design with functionality of use. Available in either plain stainless steel or painted steel. The ergonomic design always ensures a solid, comfortable and secure grip.

Placed towards the front wall of the cabin and extending to the sides, the handrail is fixed and firmly legged, allowing passengers to confidently enjoy the view.

Our handrails are available in two style variants – either rounded or rectangular in design.

Scenic Cabins Product Information & Specifications

Product Overview

1.1 Glass Framed Cabin – Product Specifications

Car Walls	Laminated clear glass with stainless steel frame.	
	Frame in stainless steel with hairline finishing or painted steel optional in RAL colors – pending client choice.	
Transom Panel + Front Return Panel	Stainless steel sheet with hairline finishing.	
	Painted stainless steel sheet in an array of RAL colors.	
Ceiling	In accordance to Mitsubishi or mlift ceiling models.	
	Customized – pending client choice.	
Floor	Vinyl mats available in different colors – pending client choice.	
	22mm thickness floor reservation – pending client customization.	
Kickplate	Same color as cabin walls.	
Handrail	Round – Ø 38mm bar made from stainless steel. The handrail is connected to the floor with round – Ø 38mm bars made from stainless steel. It is placed facing the panoramic wall at 900mm from the ground.	
	Rectangular – Ø 40mm bar made from stainless steel. The handrail is connected to the floor with rectangular – Ø 40mm bars made from stainless steel. It is placed facing the panoramic wall at 900mm from the ground.	
	Handrail finishing in plain stainless steel.	
	Optional in a variety of RAL colors – pending client choice.	
Doors	Laminated clear glass with stainless steel frame.	
	Frame in plain stainless steel with hairline finishing or painted steel optional in RAL colors – pending client choice.	

2.1 Glass Frameless Cabin – Product Specifications

Detail	Description
Car Walls	Laminated clear glass with stainless ste
	Frame in stainless steel with hairline fin colors – pending client choice.
Transom Panel + Front Return Panel	Stainless steel sheet with hairline finish
	Painted stainless steel sheet in an array
Ceiling	In accordance to Mitsubishi or mlift ce
	Customized – pending client choice.
Floor	Vinyl mats available in different colors
	22mm thickness floor reservation – per
Kickplate	Same color as cabin walls.
Handrail	Round – Ø 38mm bar made from stainl floor with round – Ø 38mm bars made f panoramic wall at 900mm from the gro
	Rectangular – Ø 40mm bar made from to the floor with rectangular – Ø 40mm facing the panoramic wall at 900mm fr
	Handrail finishing in plain stainless stee Optional in a variety of RAL colors – per
Doors	Laminated clear glass with stainless ste
	Frame in plain stainless steel with hairli colors – pending client choice.

steel frame – except for the rear wall.
e finishing or painted steel optional in RAL
nishing.
rray of RAL colors.
ceiling models.
9.
ors – pending client choice.
pending client customization.
ainless steel. The handrail is connected to the de from stainless steel. It is placed facing the ground.
om stainless steel. The handrail is connected mm bars made from stainless steel. It is placed n from the ground.
steel. pending client choice.
steel frame from top and bottom sides only.
airline finishing or painted steel optional in RAL



Glass Framed Landing Doors - Front view.



Glass Framed Cabin – Lateral view.



Glass Frameless Landing Doors – Front view.



Glass Frameless Cabin - Lateral view.

We create moving rooms with a view.

